https://doi.org/10.52326/jes.utm.2023.30(3).12 UDC 004.4:613.2:616.34-008.1(478)



SOFTWARE FOR NUTRITIONAL ASSESSMENT OF PEOPLE WITH GLUTEN-RELATED DISORDERS

Dinu Țurcanu, ORCID: 0000-0001-5540-4246, Rodica Siminiuc [•], ORCID: 0000-0003-4257-1840

Technical University of Moldova, 168 Stefan cel Mare Blvd., Chisinau, Republic of Moldova *Corresponding author: Rodica Siminiuc, *rodica.siminiuc@adm.utm.md*

> Received: 08. 30. 2023 Accepted: 09. 26. 2023

Abstract. In the context of complex nutrition issues, nutritional assessment software for people with gluten-related disorders can be a precious tool for professionals in the field. It could serve as a support for novice nutritionists. The purpose of this research is to develop software for the nutritional assessment of people with Gluten-related disorders (GRDs) in the Republic of Moldova, intended for nutrition students. The development of the Software followed the systemic approach of the Nutrition Care Process, which is a graphical visualization illustrating the internal and external steps and factors that influence the use of the process. The nutritional Software was developed based on the information system *Embarcadero RAD Studio Alexandria Edition, having Microsoft SQL Server as a database.* The developed Software offers a personalized and precise approach, taking into account the consumer's anamnesis, the results of clinical evaluations, and anthropometric parameters, but also specific biomarkers for GRDs and offering the possibility of data recording, scanning and archiving of the results obtained from the laboratories analysis sampling. The system includes functionality to monitor and evaluate client progress toward health goals, and nutrition users can effectively track progress and make appropriate adjustments.

Keywords: biomarkers, body composition, celiac disease, Nutrition Care Process, nutritional security, Republic of Moldova, Technical University of Moldova.

Abstract. În contextul problemelor complexe de nutriție, software-ul de evaluare nutrițională pentru persoanele cu tulburări asociate consumului de gluten poate fi un instrument prețios pentru profesioniștii din domeniu și un suport pentru nutriționiștii începători. Scopul acestei cercetări constă în dezvoltarea unui software pentru evaluarea nutrițională a persoanelor cu tulburări asociate consumului de gluten (TACG) din Republica Moldova, destinat studenților la nutriție. Dezvoltarea Software-ului a urmat abordarea sistemică a Procesului de Asistență a Nutriției, care este o vizualizare grafică și care ilustrează pașii și factorii interni și externi care influențează utilizarea procesului. Software-ul nutrițional a fost dezvoltat pe baza sistemului informațional *Embarcadero RAD Studio Alexandria Edition*, având ca bază de date *Microsoft SQL Server*. Software-ul dezvoltat oferă o abordare personalizată și precisă, ținând cont de anamneza consumatorului, de rezultatele evaluărilor clinice și de parametri antropometrici, dar și de biomarkeri specifici pentru TACG și oferind posibilitatea înregistrării

datelor, scanării și arhivării rezultatelor obținute din laboratoare analize prelevare de probe. Sistemul include funcționalități de monitorizare și evaluare a progresului clientului către obiectivele de sănătate, iar utilizatorii de nutriție pot urmări eficient progresul și pot face ajustările corespunzătoare.

Cuvinte cheie: biomarkeri, boala celiacă, compoziția corporală, Procesul de Asistență a Nutriției, securitatea nutrițională, Republica Moldova, Universitatea Tehnică a Moldovei.

1. Introduction

The global food and nutrition crisis is considered the leading cause of poor health [1] and continues to worsen, exacerbated by the pandemic. Almost a third (2.3 billion, or 29.3%) of the world's population was moderately or severely food insecure in 2021, up from 25.4% before the pandemic [2]. Experiencing food insecurity is increasingly associated with adverse health effects and a greater likelihood of developing chronic diseases [3].

In the context of complex nutrition issues, nutrition software can be a precious tool for professionals in the field. It could serve as a support for nutrition students as well as practitioners. Internationally, multiple Software are being developed, either customer-focused or aimed at nutrition specialists, characterized by a different degree of complexity and coverage of needs. At the same time, there are few scientific works concerning the development of these tools [4,5].

The issues of ensuring nutritional security and the human right to adequate food for people with disorders associated with gluten consumption in the Republic of Moldova are susceptible, becoming even more prominent under the pressure of crises (Covid-19 pandemic and the war in Ukraine) [6].

Being among the most common chronic digestive conditions, Gluten-related disorders (GRDs) is often underdiagnosed and neglected by patients and doctors, and the number of people affected, in reality, is much higher than it is believed. The process of adopting and adhering to a gluten-free regime is a rather difficult one, vulnerable on all dimensions of food security because gluten-free products are not produced or certified in the Republic of Moldova [7].

The limited participation of nutritionists in the development of balanced menus or their total lack in public catering units, the low diversity of gluten-free products and the high cost, compared to their gluten counterparts, the risk of cross-contamination of food, the developing offer of social assistance services and nutritional care etc. - all this reflects only part of the challenges faced by people with GRDs in the Republic of Moldova [8–10].

The purpose of this research is to develop a software for nutritional assessment of people with GRDs in the Republic of Moldova, intended for nutrition students.


The development of nutritional software is justified by the imperative of nutritional information and education as one of the causes of nutritional insecurity of people with GRDs [11]. The Software will enhance the learning ability of students as future nutrition practitioners, which will help eradicate nutritional illiteracy.

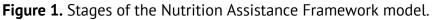
It will help streamline the management of data related to studies and their clients by recording detailed information about tested diets, results obtained, and other data relevant to research and analysis.

The nutritional Software can be accessed remotely, which allows the user (student) to work with his data from anywhere. This can be especially useful when doing research and studies in collaboration with other students or professors or when working with clients who live in remote areas. It can be programmed to provide detailed analysis and reports to help better understand eating habits and identify changes that could be made to improve the tested diets.

2. Materials and Methods

The development of the Software followed the systemic approach of the Nutrition Care Process, which is a graphical visualization illustrating the internal and external steps and factors that influence the use of the process [12] (Figure 1).





Software programming. The nutritional Software - SNUTM (SNUTM – Soft Nutrițional Universitatea Tehnică a Moldovei / Nutritional Software, Technical University of Moldova) was developed based on the information system Embarcadero Rapid Application Development (RAD) Studio Alexandria Edition (Figure 2) - is an object-oriented, visual programming environment, having Microsoft Structured Query Language (SQL) Server – is a programming language for storing and processing information in a relational database (Figure 3).



Figure 2. Embarcadero Information System RAD Studio Alexandria Edition.

Ne Edit View Query Project Too		×∂0 ? •९•	🗊 🕒 🏓 Prato	clar pentru cercetare	• \$\mathcal{P} = :
net fighter	/***** 5 BSELECT 10 ,[N ,[N ,[P ,[P ,[P ,[C ,[D ,[I]	UUTWOTG.GHEMP * X *** Script for SelectiopNRows comma (T TOP (1000) [ID] .[NR_PERS] .[NUME] .[PRENIME] .[PATRONINIC] .[GEN] .[GATA_NASTERIT] .[IDATA_NASTERIT]			5M5 *****(
3 田 (10 con) 田 (10	ID INR_PERS 1 20544 6271 2 30545 1415 3 30545 1415 4 30547 1158 5 20548 6194 6 30549 6022 7 30596 46 8 8259 8256	NUME PREMUME RE LA LA LA LA LA LA LA LA LA LA	Potroveni,	GEN DATAJNASTERR	CNP C

Figure 3. The (SNUTM) software product, developed based on Microsoft SQL Server.

The system has several advantages: performance, with the fastest compiler; the possibility of reusing the components; containing specialized details in database programming; the chance of developing mobile applications; development of web applications; cross-platform use; simplicity and speed of service, etc.

The parameters included in the SNUTM system are general and specific [13], taken from the scientific literature (Tables 1, 2).

Table 1

167

Parameters used in software development		
Software Components	Source	
Anthropometric measurements	[14–19]	
Body composition parameters and equations: Body Mass Index, Lean	[20]	
Metabolic Rate, energy requirement, ideal mass.		
Biomarkers, medical tests, etc. to identify nutrient deficiencies	[13]	
* Biomarkers for the diagnosis of celiac disease (CD)	[13]	
Calculation equations of energy value and nutrients	[21]	
* Guidelines for the diagnosis of MC, developed by the Society of	[13,22,23]	
Pediatrics and Gastroenterology, Hepatology and Nutrition (ESPGHAN)		
Menu analysis questionnaire	[22,24,25]	
*Gastrointestinal Symptom Rating Scale (GSRS) questionnaire	[26-28]	
* Gluten-free diet adherence questionnaire	[29,30]	
* Questionnaire for the evaluation of the quality of life of people with	[22,31]	
GRDs		
Dietary Reference Values	[32,33]	
* Links to useful guides on Celiac Disease	[34]	

Legend: * GRDs specific parameters.

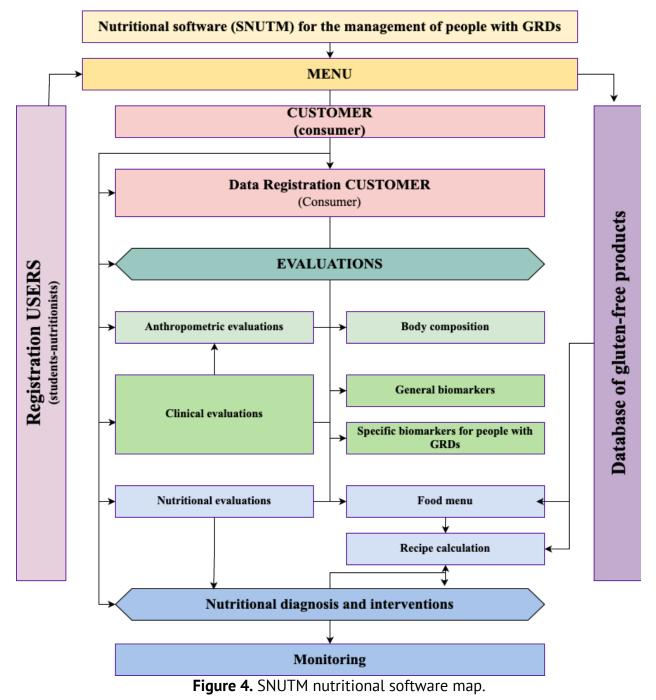
Table 2

Biomarkers for the diagnosis of celiac disease

3. Results and Discussion

The block diagram of the SNUTM software is represented in Figure 4.

Registration data includes identification and contact information, age, locality, nationality, living environment, education level, profession, etc. The Software allows user registration, with the subsequent possibility of him registering consumer-customers [4]. Contact details of the consumer's supervising physician may also be collected, alerting the student-user to the importance of active collaboration between the nutritionist and doctor [4]. The assessment begins with anthropometric measurements. The essential elements of anthropometry included in the system are: height, weight, body circumferences for adiposity assessment (waist, hip and limbs) and skinfold thickness [14]. These measurements are also used to calculate Body Mass Index, Basal Metabolic Rate, energy requirement, ideal mass, the ratio of muscle mass to adipose tissue, etc.



The results could provide information regarding the patient's nutritional status, including a potential risk of undernutrition or obesity and possible consequences. Anthropometric data are frequently used to monitor the implementation and measure the effectiveness of food security and nutrition interventions and programs.

The Software offers data archiving, and time monitoring and even generates graphs concerning BMI, Basal Metabolic Rate, etc. (Figures 5-7).



Figure 5. Anthropometric data.

Source: Screenshot from the SNUTM nutritional software, developed by the authors.



Figure 6. Dynamics of anthropometric indicators Source: Screenshot from the SNUTM nutritional software, developed by the authors. *The clinical evaluation* will collect the patient's medical history: general physiological condition, symptoms, allergies, blood pressure, medical diagnosis, personal and hereditary collateral history, and medications. At the same time, the user can record in the program such biomarkers as values for blood count, insulin resistance and secretion, lipid metabolism and insulin stress, etc. Specific markers for the diagnosis of celiac disease included tissue anti-transglutaminase antibodies: Immunoglobulin A (IgA) and Immunoglobulin G (IgG) and anti-gliadin deamidated Immunoglobulin G (IgG) antibodies. Titles can be registered manually or by scanning analysis reports (from accredited laboratories), with the possibility of archiving (for monitoring).

<pre>cele mase: corporale:</pre>	PARAMETRI ȘI ECUAȚII DE COMPOZIȚ	
10,0-12,9		
10,0-12,9		Denutriție
		Gradul 5
13-15.0		Gradul 4
10 10,5		Gradul 3
16-16,9		Gradul 2
17-18,5		Gradul 1 sau insufic
18,5-24,9	nță sau normalitate	
24,9-29,9	ate	Supraponderabilita
>=30,0		Obezitate
30,0-34,9		Gradul 1
35,0-39,9		Gradul 2
>=40,0		Gradul 3
	RATA ME	
1617.57		RMB
	NECES	
898.65		NE
	D	
19.04.2023		Data ultimei colect
B: 4,32-5,72 mili/ mc; F3,90-5,03 mili/mc		Globule roșii
3,500 - 10,500 celule/ mc		Globule albe
B: 135-175 gr/litru; F: 120-155 gr/litru		Hemoglobina
<1.7 -optimal; 1.7-5.54 - moderat; >5.4 -crescu		Trigliceride
<5,2 - normal; 5,2-6,2 usor crescut; >6,2 -ridica		Colesterol total
>1,55 - normal; 1,03-1,55 moderat; <1,03 -ridic		HDL - Colesterol
<2,59 - normal; 2,59-4,12 moderat; >4,12 -ridic		LDL - Colesterol
4.1-5.9	llină	Rezistența la insuli
	aFD.	Aderenta mai redusa a GF
		Rezistența la insuli

Figure 7. The response generated by the software as a result of data recording. *Source: Screenshot from the SNUTM nutritional software developed by the authors.*

The nutritional assessment includes a questionnaire developed and validated by the European Society for Pediatric Gastroenterology, Hepatology and Nutrition (ESPGHAN) to measure gastrointestinal symptoms [13–15].

In addition to this questionnaire, the Software also includes two standardized questionnaires: a quality of life assessment questionnaire [22,31] and a gluten-free diet adherence questionnaire [29,30].

At the current stage, the Software comes with feedback to the user so that, subsequently, it generates a nutritional solution vis-à-vis the consumer's diet. For the healthy solution, databases (DB) are required concerning the chemical and nutritional composition of food products. Due to the lack of a database in the Republic of Moldova, at the moment, this niche has only been completed with the group of products "bread and bakery products" GF.

The correctness of the results generated by the Software was verified by comparing the results of some equations about the nutritional status: Body Mass Index (BMI), Basal Metabolic Rate (BMR), energy requirement, etc., through the Software, but also manually.

5. Conclusions

Nutrition software SNUTM can be a valuable tool for a nutritionist student, allowing him to better learn the concepts and principles of nutrition, more effectively manage the data related to his studies, and test different scenarios and solutions regarding nutrition plans. It can also be a handy tool for monitoring your diet and lifestyle. With proper development, it can be customized to meet individual user needs and can be a valuable resource for education and training. It can contribute to creating recipes or food menus and their multidimensional analysis from various perspectives. And above all, it can improve the teaching/learning process compared to the traditional teaching format. Overall, nutritional management software for people with GRDs can be an invaluable tool in helping them maintain a balanced and varied gluten-free diet.

Acknowledgments: Supported by the National Agency for Research and Development (NARD), Republic of Moldova, Project No. 21.00208.5107.06: *PD Contributions regarding nutritional eradication of gluten consumption diseases*, and Project No. 20.80009.5107.10: *PS Personalized nutrition and intelligent technologies for my well-being*, which runs within the Technical University of Moldova.

Conflicts of Interest: The authors declare no conflict of interest.

References

- 1. Popkin, B.M.; Corvalan, C.; Grummer-Strawn, L.M. Dynamics of the double burden of malnutrition and the changing nutrition reality. The Lancet 2020, 395(10217), pp. 65–74.
- 2. Global Nutrition Report. Global Nutrition Report 2022. Available online: https://knowledge4policy.ec.europa.eu/publication/2022-global-nutrition-report_en (accessed on 05 January 2023).
- 3. The State of Food Security and Nutrition in the World 2022. Available online: http://www.fao.org/documents/card/en/c/cc0639en (accessed on 09 October 2022).
- 4. Miere, D.; Grecu, L. Nutrition Software for Clinical Dietitians: Patient Management and Nutrition Care Process Guidance. Procedia - Social and Behavioral Sciences 2015, 191, pp. 1665–70. A
- 5. Lasa, A.; Larretxi, I.; Simón, E.; Churruca, I.; Navarro, V.; Martínez, O. New Software for Gluten-Free Diet Evaluation and Nutritional Education. Nutrients 2019, 11(10), 2505.
- 6. Siminiuc, R.; Țurcanu, D. The impact of the pandemic on the agri-food system. Journal of Social Sciences 2020, 3 (3), pp. 85–94. https://zenodo.org/record/3971973
- 7. Siminiuc, R. The influence of biotechnological strategies on nutritional aspect of bakery products. Journal of Engineering Science 2020, 27(3), 216-224. https://zenodo.org/record/3949722
- 8. Siminiuc, R.; Turcanu, D. Evaluation of gluten contamination in gluten-free products in the Republic of Moldova. Journal of Engineering Science 2022, 29(3), pp. 166–75. https://doi.org/10.52326/jes.utm.2022.29(3).14.
- 9. Siminiuc, R.; Țurcanu D. Challenges and trends in gluten-free product development. Echim ART SRL, Chisinau, Republic of Moldova, 2023, 160 p. [in Romanian].
- Chirsanova, A.; Reşitca, V.; Siminiuc, R.; Suhodol, N.; Popovici, C.; Deseatnicov, O. Innovative Food Products. Tehnica-UTM, Chisinau, Republic of Moldova, 2021, 457 p. https://zenodo.org/record/5563412 [in Romanian].
- 11. Siminiuc, R.; Turcanu, D. Food security of people with celiac disease in the Republic of Moldova through prism of public policies. Front Public Health 2022, 10, 961827.
- 12. Electronic Nutrition Care Proces Terminology. The Nutrition Care Process (NCP). Available online: https://www.ncpro.org/nutrition-care-process (accessed on cited 21 May 2023].
- 13. Husby, S., Koletzko, S.; Korponay-Szabó, I.R.; Mearin, M.L.; Phillips, A.; Shamir, R. European Society for Pediatric Gastroenterology, Hepatology, and Nutrition Guidelines for the Diagnosis of Coeliac Disease. Journal of Pediatric Gastroenterology & Nutrition 2012, 54(1), pp. 136–60.
- 14. Casadei, K.; Kiel, J. Anthropometric Measurement. StatPearls. Treasure Island (FL): StatPearls Publishing, 2023. Available online: http://www.ncbi.nlm.nih.gov/books/NBK537315/ (accessed on 9 May 2023).
- 15. Eaton Evans, J. Nutritional Assesment: Anthropometry. In: Encyclopedia of Human Nutrition, Elsevier, 2005, pp. 311–318.

- 16. Hume, P.A.; Ackland, T. Physical and Clinical Assessment of Nutritional Status. In: Nutrition in the Prevention and Treatment of Disease, Elsevier; 2017, pp. 71–84.
- 17. Pietrobelli, A. Obesity: Definition, Etiology and Assessment. In: Encyclopedia of Human Nutrition, Elsevier, 2005, pp. 389–392.
- 18. Schofield, W.N. Predicting basal metabolic rate, new standards and review of previous work. Hum Nutr Clin Nutr. 1985, 39 (1), pp. 5–41.
- 19. WHO Expert Committee on Physical Status: the Use and Interpretation of Anthropometry, editor. Physical status: the use and interpretation of anthropometry: report of a WHO Expert Committee. Geneva: World Health Organization; 1995, 452 p.
- Wideman, T.H.; Sullivan, M.J.L.; Inada, S.; McIntyre, D.; Kumagai, M.; Yahagi, N. et al. Basal Metabolic Rate. In: Encyclopedia of Behavioral Medicine, Gellman MD, Turner JR, editors, Springer, New York, SUA, 2013, pp. 176–177.
- 21. Miller, D.S.; Judd, P.A. The metabolisable energy value of foods. J Sci Food Agric 1984, 35(1), pp. 111–116.
- 22. Beth, E. Introduction to Food Production and Service. Creative Commons Attribution 4.0 international Licence, 2015. Available online: https://psu.pb.unizin.org/hmd329/ (accessed on 21 January 2023).
- 23. Parkman, R. Primary Immunodeficiencies. In: Measuring Immunity. Elsevier, 2005, p. 630–638.
- 24. Cade, J.; Thompson, R.; Burley, V.; Warm, D. Development, validation and utilisation of food-frequency questionnaires a review. Public Health Nutr. 2002, 5(4), pp. 567–87.
- Swindale, A.; Ohri-Vachaspati, P. Measuring Household Food Consumption: a technical guide. Academy for Educational Development; 2004. Available online: https://pdf.usaid.gov/pdf_docs/Pnadd641.pdf (accessed on 21 January 2023).
- 26. Hopman, E. G. D.; Koopman, H. M., Wit, J. M., Mearin., M. L. Dietary compliance and health-related quality of life in patients with coeliac disease. European Journal of Gastroenterology & Hepatology 2009, 21(9), pp. 1056–1061.
- 27. Souza, G.S.; Sardá, F.A.H.; Giuntini, E.B.; Gumbrevicius, I.; Morais, M. B. D.; Menezes, E.W. D. Translation and validation of the brazilian portuguese version of the gastrointestinal symptom rating scale (GSRS) questionnaire. Arq Gastroenterol 2016, 53(3), pp. 146–151.
- 28. Svedlund, J.; Sjodin, I.; Dotevall, G. A clinical rating scale for gastrointestinal symptoms in patients with irritable bowel syndrome and peptic ulcer disease. Digest Dis Sci 1988, 33(2), pp. 129–134.
- 29. Silvester, J.A.; Weiten, D.; Graff, L. A.; Walker, J. R.; Duerksen, D. R. Is it gluten-free? Relationship between self-reported gluten-free diet adherence and knowledge of gluten content of foods. Nutrition 2016, 32(7–8), pp. 777–783.
- 30. Zingone, F.; Iavarone, A.; Tortora, R.; Imperatore, N.; Pellegrini, L.; Russo, T. The Italian translation of the Celiac Disease-specific Quality of Life Scale in celiac patients on gluten free diet. Digestive and Liver Disease 2013, 45(2), pp. 115–118.
- 31.Dwyer, J. Dietary Reference Intakes (DRIs): Concepts and Implementation. In: Encyclopedia of Gastroenterology Elsevier, 2004, pp. 613–623.
- Alves Durães, S.; Graças Pena, G.; Neri Nobre, L.; Handyara Bicalho, A.; Ramos Veloso, S. R.; Sant'Ana Haikal, D. et al. Food consumption changes among teachers during the COVID-19 pandemic. Obesity Medicine 2021 26, 100366.
- Institute of Medicine (U.S.). Dietary reference intakes for thiamin, riboflavin, niacin, vitamin B₆, folate, vitamin B₁₂, pantothenic acid, biotin, and choline. National Academy Press, Washington, D.C, SUA, 1998, 564 p.

34. Dolinsek, J. Life with celiac disease. INSMC Alessandrescu-Rusescu, 2021, 75 p. [in Romanian].

Citation: Turcanu, D.; Siminiuc, R. Software for nutritional assessment of individuals with gluten eating disorders. *Journal of Engineering Science* 2023, 30 (3), pp. 164-172. https://doi.org/10.52326/jes.utm.2023.30(3).12.

Publisher's Note: JES stays neutral with regard to jurisdictional claims in published maps and institutional affiliations.



Copyright: © 2023 by the authors. Submitted for possible open access publication under the terms and conditions of the Creative Commons Attribution (CC BY) license (https://creativecommons.org/licenses/by/4.0/).

Submission of manuscripts:

jes@meridian.utm.md

Journal of Engineering Science