## **PROCEEDINGS OF SPIE**

SPIEDigitalLibrary.org/conference-proceedings-of-spie

# Semi-spectrum correlation methods for fingerprint recognition

Perju, Veacheslav, Casasent, David, Perju, Veacheslav, Saranciuc, Dorian

Veacheslav L. Perju, David P. Casasent, Veacheslav V. Perju, Dorian I. Saranciuc, "Semi-spectrum correlation methods for fingerprint recognition," Proc. SPIE 5106, Optical Pattern Recognition XIV, (6 August 2003); doi: 10.1117/12.501420



Event: AeroSense 2003, 2003, Orlando, Florida, United States

#### Semi-spectrum correlation methods for fingerprints' recognition

Veacheslav L.Perju<sup>1</sup>, David P. Casasent<sup>2</sup>, Veacheslav V. Perju<sup>1</sup>, Dorian I. Saranciuc<sup>1</sup>

<sup>1</sup>Technical University of Moldova, Department of Informatization, Stefan Mare Av., 168, Chisinau, MD-2012, Republic of Moldova, Tel:(3732) 210400; E-mail: <u>perju@adm.utm.md</u>.

<sup>2</sup>Carnegie Mellon University, Department of Electrical and Computer Engineering, Pittsburgh, PA 15213 USA, Tel: 412-268-2464, E-mail: casasent@ece.cmu.edu.

#### ABSTRACT

There are presented the results of the investigations of the fingerprints' images correlation recognition in conditions of different distortions – scale, angular orientation change, image's surface reducing, noises' influence. There are examined possibilities of the persons' identification and their verification. There are proposed and investigated the method of the fingerprints' semi-spectrums recognition and the method of the fingerprints' space-dependent recognition.

Keywords: correlation, recognition, fingerprints, semi-spectrums, space dependent, identification, verification

#### 1. INTRODUCTION

The persons' verification and identification, on the bases of the fingerprints, represent a very important problem, the effective solution of which is necessary in different applications – in criminology, access systems etc. Between different requirements to the systems can be selected the most important – speed of fingerprints' recognition, discrimination possibility (or reliability), complexity and others.

The correlation method, being realized in optical processors, allows the images recognition with a very high speed, until  $10^{14}$ bits/sec. At the same time, the construction of the optical processor is not very complex and it can possess small- weight and dimensions characteristics (around 13cm<sup>2</sup>).

Optical processors can be used successfully for the fingerprints' images recognition, invariant to displacements. Unfortunately, the standard correlation method wasn't, profoundly, investigated from the point of view of fingerprints' recognition stability in the conditions of the change of the scale, of the angular orientation, of the image's surface reducing, of the noises influence, etc. Such fingerprints' images distortions are typical in criminology.

Taking into account this fact, the experimental investigations were executed with the purpose to establish the possibility of utilization of the correlation method for the fingerprints' images recognition in conditions of influence of the indicated above distortions and resolving of the persons' identification and verification problems(Sec.2).

The carried out investigations permitted to establish the negative influence of the noise on the recognition of the fingerprints' images with a reduced surface. In criminology, it appears frequently the necessity of the analysis of such types of fingerprints - with the reduced surface and which contain a noisy background.

Taking into consideration this fact, it was proposed and investigated the method of the fingerprints' semi-spectrums recognition (Sec.3). It was shown that this method is characterized by stability to the reduction of the surface of the input fingerprints images and to the noise. At the stage of comparison with standards, this method is characterized by a reduced volume of information, which allows the decrease of the processing time and the volume of information necessary for storing of the standard images. The method is proved to be efficient for the person's verification on the base of the fingerprints and for the persons' identification in conditions of a strict observance of the requirements regarding the angular position and the scale of images.

Optical Pattern Recognition XIV, David P. Casasent, Tien-Hsin Chao, Editors, Proceedings of SPIE Vol. 5106 (2003) © 2003 SPIE · 0277-786X/03/\$15.00

For an effective resolving of the persons' verification and identification problems, it was proposed the method of the fingerprints' space-dependent recognition, which represents the extension of the previous method (Sec. 4). The proposed method allows the fingerprints' recognition independent from displacements, rotation and scaling.

#### 2. FINGERPRINTS' IMAGES CORRELATION RECOGNITION

The method of the fingerprints' images correlation recognition (FICR) is based on the calculation of the correlation function between the image of the unknown fingerprint and one of its standard images. In general, the correlation function is expressed by the following formula:

$$C(\xi,\eta) = \iint_{\infty} P(x,y) H^*(x-\xi,y-\eta) dxdy, \tag{1}$$

where P(x,y) describes the unknown image and H(x,y) is the standard one.

One of the most efficient methods of the correlation function calculation is based on the utilization of the bidimensional Fourier transformation. In this case, the function of correlation takes the following form:

$$C(\xi,\eta) = F^{1}\{F\{P(x,y)\}F^{*}\{H(x,y)\}\} = F^{1}\{P(u,v)H^{*}(u,v)\} = F^{1}\{C(u,v)\},$$
(2)

where F and  $F^{-1}$  are the operations of the bi-dimensional Fourier transformation, direct and, respectively, inverse; the sign \* is that of the complex conjugation; P(u,v), H\*(u,v) are the Fourier transformations of the functions P(x,y) and respectively, H(x,y); u, v - the coordinates in the frequency space.

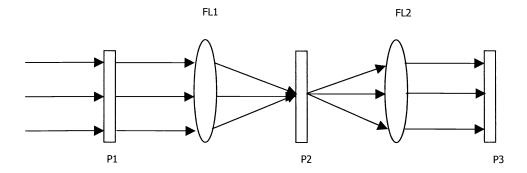


Fig. 1. The structure of the optical processor

For an efficient calculation of the correlation function, described by the formula (2), can be used the optical processor, the structure of which is presented in the figure 1. The image P(x,y) is placed in the P1 focus plane of the Fourier lens LF1. When the image is illuminated by a laser, in the P2 focus plane of the lens LF1 it is formed the Fourier transformation of the image P(x,y):

$$F\{P(x,y)\}=P(u,v)=\iint P(x,y)\exp[-j2\pi(xu+yv)]dxdy.$$
(3)

Also, in the P2 plane is placed the holographic filter  $H^*(u,v)$ . As a result, in the P2 plane appears the formula  $C(u,v)=F(u,v)H^*(u,v)$ . After the realization of the Fourier transformation of the function C(u,v) by the help of the lens LF2, in the P3 plane the correlation function  $C(\xi, n)$  will be formed.

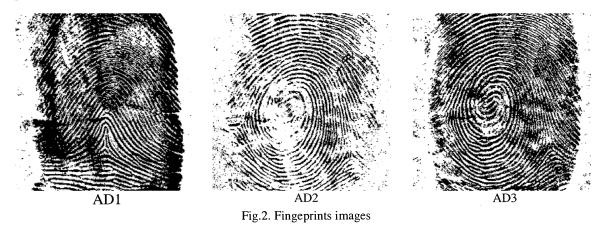
If the initial image contains, for example,  $10^6$  pixels, and the time of performing the correlation operation is determined by the light beam time passing in the processor and is equal to  $10^8$  sec, the productivity of the

288 Proc. of SPIE Vol. 5106

processor will be very high, equal to  $10^{14}$  bits/sec. At the same time, the construction of the optical processor is not very complex and it can possess small weight and dimensions characteristics (around 13cm<sup>2</sup>).

Optical processors can be used successfully for the fingerprints' images recognition, invariant to displacements. Unfortunately, the standard correlation method wasn't, profoundly, investigated from the point of view of fingerprints recognition stability in the conditions of change of the scale, of the angular orientation, of the image's surface reducing, of the noises influence, etc. Such fingerprints' images distortions are typical in criminology.

Taking into account this fact, a lot of experimental investigations were executed with the aim to establish the possibility of utilization of the correlation method to the resolving of the invariant fingerprints' recognition, for resolving of the persons' identification and verification problems. These investigations were carried out using the special software "IPS-1"<sup>1</sup>. Some fingerprints images are presented in the figure 2.



There were been made investigations related to the influence of the change of the fingerprints' image angular orientation, of the scale, of the image's surface reduction and the influence of the noise on the  $C_M$  - the maximal value of the correlation function:  $C_M = \max\{[C(\xi\eta)]^2\}$ . The parameter K was used in investigations, calculated as the relation of the  $C_M$  values of the cross-correlation function (this in the case of the image distortions) and of the auto-correlation function.

#### Investigation of the influence of the fingerprints' image angular orientation on the C<sub>M</sub> value

In the figure 3 are presented the  $K_U$  relations of the  $C_{MU}$  values of the correlation function in the  $\Theta \neq 0$  angular positions of the fingerprints' images, to the  $C_M$  value of the correlation function at  $\Theta=0$ ,  $K_U=C_{MU}/C_M$ , for different values of the images resolution R. From the presented data, it is possible to conclude, that in the case of the fingerprints, the correlation function is very sensitive to the angular position of the image. For the threshold value  $K_U=0.7$  (which corresponds to that given in practical problems), the accepted differences in the angular orientation of the input and standard fingerprints' images are those of  $\Theta_A=1^\circ$  for  $R=128^2$  and  $\Theta_A=0.8^\circ$  for  $R=64^2$ .

### $\frac{Investigation of the influence of the scale change of the fingerprints' images}{on the C_M value}$

In the figure 4 are presented the K<sub>S</sub> relations of the C<sub>MS</sub> maximal values of the fingerprints images cross-correlation functions at the scale S≠1 to the C<sub>M</sub> maximal value of the auto-correlation function (at S=1), K<sub>S</sub>=C<sub>MS</sub>/C<sub>M</sub> for different values of the images' resolution R. The analysis of the presented data shows that the correlation function is very sensitive to the change of the scale of the fingerprints. For the K<sub>S</sub>=0.7 threshold value, the accepted difference in the scale change of the input and standard fingerprints' images is of S<sub>A</sub>=5% for R=128<sup>2</sup> and S<sub>A</sub>=3% for R=64<sup>2</sup>.

#### Investigation of the influence of the surface change of the of the fingerprints images on the C<sub>M</sub>\_value

In the figure 5 are presented the  $K_{SP}$  relations of the  $C_{MSP}$  values of the cross-correlation functions for the input fingerprints with the surface coefficient SP≤1, to the  $C_M$  value of the auto-correlation function (at SP=1),  $K_{SP}=C_{MP}/C_M$  for different values of the image resolution R. The presented data show, that the correlation function is stable to the reduction of the surface of the fingerprints' images. The  $C_M$  value decreases to 30% for the parameter SP=0.5 (R=64<sup>2</sup>).

#### Investigation of the noise's influence in the fingerprints' input image on the C<sub>M</sub> value

In the figures 6-9 are presented the results of investigations of the noise's influence in the fingerprints' input image on the  $C_M$  maximal value of the correlation function, for different values of the resolution R of the images (fig.6), angular orientation (fig.7), scale (fig.8) and the fingerprints' surface (fig.9). The N parameter represents the probability of the additive noise introduction in to image.

The results of the investigations demonstrated the followings: in the case of the rotation or of the scale changes of the fingerprints' images, the introduction of the noise, in fact, doesn't influence on the  $C_M$  maximal value of the correlation function (fig. 7,8). The noise influences on the  $C_M$  in case of change of the fingerprints' surface or resolution. At N=0.02, the accepted value of the fingerprints' surface reduction is until 15% for R=256.

#### Investigation of the discrimination possibility

Pursuing the purpose of investigating the discrimination possibility of the correlation recognition method, there were been calculated correlation functions between different fingerprints' images and calculated the relations:  $K_{Di}=C_{Mii}/C_{Mij}$ , where  $C_{Mii}$ ,  $C_{Mij}$  are functions of auto-correlation and, respectively, of cross-correlation. The data presented in the figures 10 and 11 show that the  $K_D$  values depend on the images' resolution R. At the reduction of R until R=64<sup>2</sup>, the value of  $K_D$  reduces, but it remains sufficient for the correct fingerprints recognition.

The results of the investigations of the method of correlation recognition of the fingerprints' image (CRFI) demonstrated the followings.

1. This method is very sensitive to the non-correspondence of the angular orientation, of the scale of the fingerprints' input image to the standard one. A difference only of  $0.8^{\circ}$  in the angular position or of 3% in the scale causes the reduction, until the critic value, of the maximum of the correlation function;

2. The method FICR isn't so influenced by the surface reduction of the fingerprints' images submitted to recognition; the fingerprints' surface could be decreased until 50%;

In case of rotation or scaling change of the fingerprints' image, the noise, in fact, doesn't influence on the maximal value of the correlation function, but influences it in case of change of the fingerprints' surface and of the image's resolution. The accepted value for the fingerprints' surface reducing is till 30% (at N=0.02).

3. The method is characterized by a high discrimination possibility (DP) regarding the fingerprints' recognition. Concomitantly, the DP of this method depends on the images' resolution;

4. The method FICR is considered to be efficient both to the resolving of the verification and identification of the persons on the base of the fingerprints, in conditions of a strict observance of the requirements to the angular position, scale, surface of the fingerprints' images and absence of the noise in images.

290 Proc. of SPIE Vol. 5106

#### 3. FINGERPRINTS' SEMI-SPECTRUMS RECOGNITION

#### 3.1 Method of the fingerprints' semi-spectrums recognition

The results of the investigations, presented in Sec.2, indicate the negative influence of the noise in the recognition of fingerprints' images with a reduced surface. In criminology, it appears frequently the necessity of the analysis of such types of fingerprints - with the reduced surface and which contain a noisy background.

For an efficient recognition of the fingerprints' images we propose a new method - the fingerprints' semi-spectrums recognition (FSR). At the basis of this method, it is used the property of concordance between the objects' images and their Fourier spectrums. As it is described in [2.3], the Fourier spectrum of the image is symmetrical and repeats to 180°. At the image rotation, the Fourier spectrum rotates with an equal angle. To the image scaling, the Fourier spectrum's dimensions change in an inverse proportion. So, the Fourier spectrum represents the object's initial image. Moreover, the proposed method bases on the fact that the noise of additive type, present in image, is characterized by low frequencies in the Fourier space.

The elaborated method consists in the followings.

1. In the first stage, there is formed the Fourier spectrum of the input image P(x,y):

 $P(x,y) \rightarrow P_{S}(u,v) = |F\{P(x,y)\}|^{2}.$ 

2. The image  $P_S(u,v)$  is segmented on the base of brightness criterion, which allows to avoid the influence of the noise's frequencies:  $P_S(u,v) \rightarrow P_{SB}(u,v)$ .

3. Considering the symmetry property of the Fourier spectrum, from the image  $P_{SB}(u,v)$  is forming another one, which represents only a half of this image and which is called "semi-spectrum":  $P_{SB}(u,v) \rightarrow P_{SBN}(u,v)$ .

This allows to reduce the volume of the information necessary for the storing of the standard image and of the volume of calculations necessary for the fingerprints' recognition.

4. It is realized the operation of recognition of the  $P_{SBN}(u, v)$  image by the calculation of the correlation function with different standards:

$$C_{j}(\xi, \eta) = \max_{\Omega} \max_{j} \sup_{-\infty} \left\{ \iint_{j=1}^{\omega} P_{SBN}(u, v) \sum_{j=1}^{L} H^{*}_{SBN}(u-\xi, v-\eta) du dv, \right\}$$
(4)

where  $\Omega$ - the correlation field, L-the number of standard images.

The proposed method permits the recognition of the fingerprints with the reduced surface in comparison with the standard image, if even the first one could be distorted by noise. At the same extent, this method is characterized by the reduced volume of information in the phase of comparison with the standards which permit to reduce the processing time and the volume of information necessary for the storing of the standard images.

#### 3.2. Investigation of the fingerprints' semi-spectrums recognition method

For proposed in Sec. 3.1. method, it was investigated the influence on the  $C_M$ -maximal value of the correlation function, of the noise in the input fingerprints' image, of a different surface of the fingerprints (fig. 12), of the resolution (fig. 13), of the angular orientation (fig. 14), of the scale (fig 15), of the discrimination possibilities (figs. 16, 17).

On the bases of the obtained results of the investigations it is possible to conclude the following.

1. The noise in the input image doesn't, practically, influence the value  $C_M$ ;

2. This method is very sensitive to the non correspondence of the fingerprints' image to the standard one, from point of view of angular position and scale. The difference only of  $0.5^{\circ}$  in the angular position or of 4% in scale causes a critic reduction of the maxim of the correlation function;

3. The method is stable to the reducing of the surface of the fingerprints' image. The fingerprints' surface could be reduced until 40%;

4. The method is characterized by a high discriminatory possibility in what regards the recognition of the fingerprints' images;

5. The method is efficient in the persons identification and verification on the bases of the fingerprints in conditions of a strict observance of the requirements in what concerns the angular position and the scale.

#### 4. FINGERPRINTS' SPACE-DEPENDENT RECOGNITION

#### 4.1 The method of fingerprints' space-dependent recognition

The disadvantage of the methods FICR and FSR consists in the necessity of a strict observance of the requirements regarding the angular position and the scale of the fingerprints' images. In connection with this, it was elaborated another method which could offer the possibility of recognizing the fingerprints indifferent of the indicated distortions. The proposed method is based on the formation of the fingerprints' images semi-spectrums and their presentation in the polar-logarithm system of coordinates.

The method of the fingerprints space-dependent recognition (FSDR) includes the following stages.

1. There forms the Fourier spectrum of the input image P(x, y), that allows the centering of the fingerprints:

 $P(x,y) \rightarrow P_{S}(u,v) = |F\{P(x,y)\}|^{2}.$ 

2. The operation of  $P_{S}(u, v)$  image segmentation brightness is realized with the aim of noise removing:

 $P_{S}(u,v) \rightarrow P_{SB}(u,v).$ 

3. There forms the spectrum of the image  $P_{SB}(u,v)$ :

 $P_{SB}(u,v) \rightarrow P_{SBN}(u,v).$ 

4. There takes place the operation of image  $P_{SBN}(u, v)$  transformation in the coordinate system  $(u_1, v_1)$ :

$$P_{SBN}(u,v) \rightarrow P_{SBN}(u_1,v_1),$$

where  $u_1 = \operatorname{arctg}(v/u)$ ,  $v_1 = \ln\{(u^2 + v^2)^{1/2}\}$ .

This transformation allows to reduce the influence of rotation and scaling in the image  $P_{SBN}(u,v)$  to displacements on the  $u_1$  and  $v_1$  axes, and, respectively, to utilize the property of the correlation algorithms concerning the shifts.

5. The realization of the operation of image  $P_{SBN}(u_1v_1)$  recognition:

$$C_{j}(\xi, \eta) = \max_{\Omega} \max_{j} \left\{ \iint_{-\infty}^{\bigcup} P_{SBN}(u_{1}, v_{1}) \underset{j=1}{\overset{L}{\Sigma}} H^{*}_{SBNj}(u_{1}-\xi, v_{1}-\eta) du_{1} dv_{1}. \right.$$
(5)

So, the described method contains a supplementary stage in comparison with the precedent one, which allows to recognize the fingerprints' independent from displacements, rotation and scaling.

292 Proc. of SPIE Vol. 5106

#### 5.2. Investigation of the method of fingerprints' space-dependent recognition

The elaborated method of the fingerprints' recognition was studied from the point of view of the influence of the angular position (fig.18), of the scale (fig.19), of the noise in the input image on the  $C_M$  value of the correlation function. Also, was investigated the discrimination possibility (figs. 20, 21).

The results of the investigations show the followings.

1. The method is stable to the change of the angular position and scale of the fingerprints. At the change of indicated parameters, the maximums of the correlation function decrease insufficiently. The discrimination possibilities are high.

2. The FSDR method could be used for resolving of the problems of identification and verification of the persons on the base of the fingerprints.

#### CONCLUSION

1. The carried out investigations of the fingerprints' images correlation recognition method permitted to establish the fact this method is very sensitive to the non-correspondence in the angular orientation and in the scale of the input and standard fingerprints' images. The discussed method is stable to the surface fingerprints reduction; the noise doesn't, practically, influence on the maximal value of the correlation function in case of rotation or of scaling of the fingerprints' images, but, this happens when the fingerprints' surface and the image's resolution are changing; the recognition discrimination possibility depends on the images' resolution.

The FICR method could be efficiently used especially for verification of the persons on the base of the fingerprints. The persons' identification can be made in conditions of a strict observance of the requirements concerning the angular position, the scale, the surface of the fingerprints' images and the absence of the noise in image.

2. It was elaborated the method of fingerprints' semi-spectrums recognition, characterized by stability to the reduction of the surface of the input fingerprints images and to the noise. At the stage of comparison with standards, this method is characterized by a reduced volume of information, which allows the decrease of the processing time and of the volume of information necessary for the storing of the standard images. This method is proved to be efficient for the person's verification on the base of the fingerprints and for the persons' identification in conditions of a strict observance of the requirements regarding the angular position and the scale of images.

3. There was presented the method of the fingerprints' space-dependent recognition. It allows the fingerprints' recognition independent from displacements, rotation and scaling. This method could be successfully used to the resolving of the problems of the persons' verification and identification.

#### ACKNOWLEDGMENT

The research described in this publication was made possible in part by Award No. MP2-2286 of the U.S. Civilian Research & Development Foundation for the Independent States of the Former Soviet Union (CRDF).

#### REFERENCES

1. Watson, Craig I.; Grother, Patrick J.; Casasent, David P. "Distortion-tolerant filter for elastic-distorted fingerprint matching", in Optical Pattern Recognition XI, David P. Casasent, Tien-Hsin Chao, Editors, Proc. SPIE Vol. 4043, p.166-174(2000).

2. Seung-Hyun Lee, Sang-Yi Yi, Eun-Soo Kim. "Fingerprint identification by use of a volume holographic optical correlator", in Optical Pattern Recognition X, David P. Casasent, Tien-Hsin Chao, Editors, Proc. SPIE Vol. 3715, p.321-325(1999).

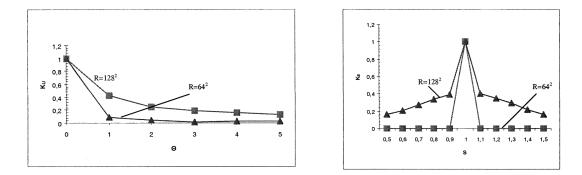


Fig.3.Influența poziției unghiulare  $\Theta$  a AD asupra parametrului K<sub>U</sub> Fig.4. Influența scării S a imaginii AD asupra parametrului K<sub>S</sub>

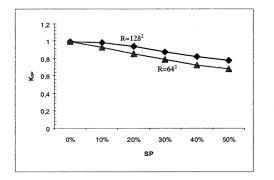


Fig.5. Influența suprafeței SP a AD, asupra parametrului  $K_{SP}$ 

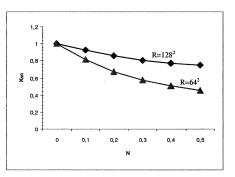


Fig.6. Influența zgomotului N în imagine asupra parametrului K<sub>NR</sub>

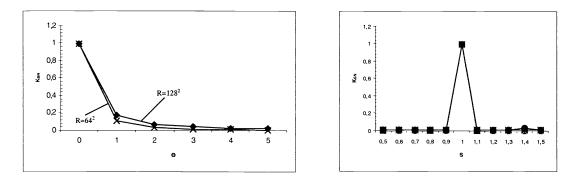


Fig.7. Influența poziției unghiulare  $\Theta$  a AD asupra parametrului K<sub> $\Theta N$ </sub> Fig.8. Influența schimbării scării S a AD asupra parametrului K<sub>SN</sub>

Downloaded From: https://www.spiedigitallibrary.org/conference-proceedings-of-spie on 04 Jan 2022 Terms of Use: https://www.spiedigitallibrary.org/terms-of-use

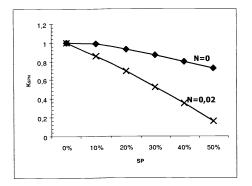


Fig.9. Influence of the fingerprints' SP surface on  $K_{\text{SPN}}$ 

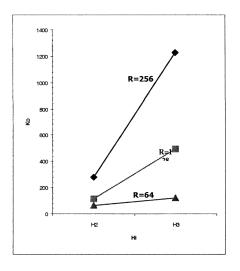


Fig.10.  $K_{\rm D}$  descrimination possibility of the fingerprints' method of recognition

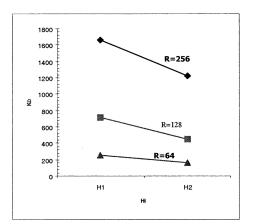


Fig.11. The descrimination possibility

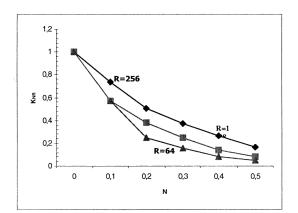


Fig.13. Influence of the N noise in image on the  $K_{\text{NR}}$  parameter

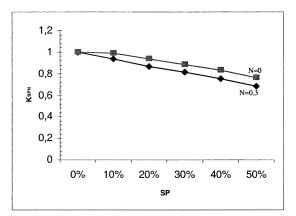


Fig.12. Influence of the SP of the fingerprints on  $K_{\text{SPN}}$  to different levels of N noises in image

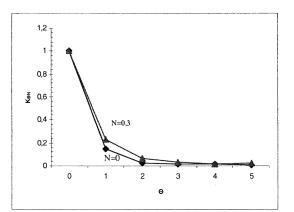


Fig.14. Influence of the  $\Theta$  angular position of the fingerprints on the  $~K_{\Theta N}$  parameter

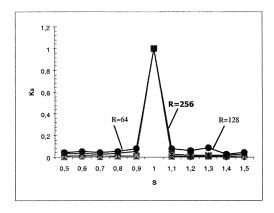


Fig.15. Influence of the change of the S scale of the fingerprints' image on the  $K_S$  parameter

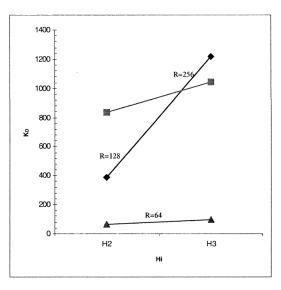


Fig.16.  $K_D$  descrimination possibility of the fingerprints' method of recognition

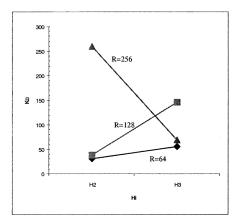


Fig.17.  $K_D$  descrimination possibility of the fingerprints' method of recognition

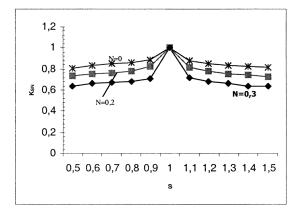


Fig.19. Influence of the S scale of the fingerprints on  $K_{SN}$ 

296 Proc. of SPIE Vol. 5106

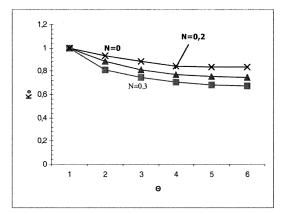


Fig.18. Influence of the  $\Theta$  angular position of the fingerprints on  $K_\Theta$ 

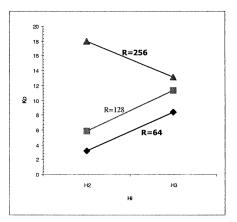


Fig.20.  $K_{\rm D}$  descrimination possibility of the method of recognition

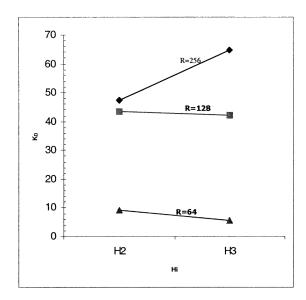


Fig.21.  $K_{\text{D}}$  descrimination possibility of the method of recognition